

Product of Australia

Let's Learn About Notes

by Beatrice Wilder

Contents

Differ I Dusie Information / Took 110te	Sheet 1	Basic	Information	About	Notes
---	---------	-------	-------------	-------	-------

- Sheet 3 Trace Notes
- Sheet 4 Stems
- Sheet 5 Note Properties
- Sheet 6 Writing Music
- Sheet 7 Find the Way Home
- Sheet 8 Crossword Puzzle
- Sheet 9 Counting Notes
- Sheet 10 Notes and Beats in 4/4 time
- Sheet 11 Double Puzzle
- Sheet 12 Note Identification
- Sheet 13 Some Sums

Copyright © Beatrice Wilder 2002 Published in 2002 by **Music Fun** Revised in 2011

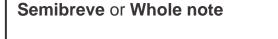
19 Millyard Lane Katoomba 2780

Phone: (02) 4782 3073

Email: info@musicfun.net.au Web: www.musicfun.net.au



Basic Information About Notes



One semibreve = 4 crotchets

Semibreve rest:

Minim or Half note

Two minims = 4 crotchets

Minim rest:

Crotchet or Quarter note.



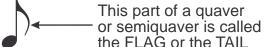
Crotchet rest:

Quaver or Eighth note




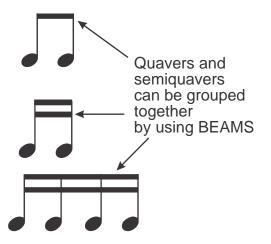
Eight quavers = 4 crotchets

Quaver rest:









A dot placed after a note makes it longer by half of its own length.



Name

Lines and Spaces

Notes are written on lines and in spaces.	5 —		11	
The lines are numbered from the bottom up.	4	[2	0 0 0 0	Trace the note on the 4th line.
What number is the bottom line?	3 — 2 —	0 0 0 0	1	Trace the note on the 2nd line.
What number is the top line?	1 —	11 11 11	Secret Control	Draw a note on the 1st line.
The spaces are numbered from the bottom up.			8	Trace the note
What number is the bottom space?	⁴ –		11 11 11 11 11	in the 3rd space Trace the note
What number is the top space?	2	1 1 1 1 1 1 1 1 1 1 1 1 1 1 1 1 1 1 1	11 11 11 11 11	in the 1st space.
Using your coloured pencils, draw: A red note in the 4th space.	1 _			Draw a note in the 4th space
A blue note on the 2nd line.				
An orange note on the 5th line.				
A green note in the 3rd space.				
A brown note on the 1st line.				
A purple note in the 2nd space.				



Trace Notes

This is a semibreve.

It is also called a whole note It looks a bit like a circle.

It does not have a stem is hollow in the middle.

Trace the semibreves green.

These are two minims.

Minims are also called half-notes.

They look like semibreves with stems.

They are hollow in the middle.

Trace one minim blue and the other red.

Here are two crotchets.

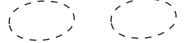
Crotchets are also called quarter notes.

They look like black minims.

Turn three semibreves into minims and three semibreves into crotchets







Stems going up.

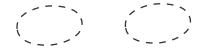




Trace each semibreve a different colour.



Can you turn these into minims? Use colours.



Stems going up.

Stems going down.

Draw a crotchet

also called a

Draw a minim

also called a

Draw a semibreve

also called a

How many minims are on this sheet?

nusic fun	Let's Learn About Notes Sheet 4
-----------	------------------------------------

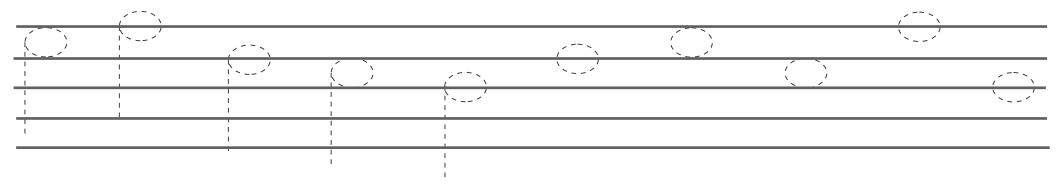
Name	
------	--

STEMS

	t are written lov s that go up on		middle line	Trace the ser	mibreves.		
Trace the	minims carefu	ılly.	1	Add stems of	n the proper side	es to turn them into	minims.
	I I		 	1			
 	 		, ,	 			/
i						,	`'
	<u> </u>	\ /	1		,	'	

Notes that are written higher than the middle line have stems that go down on the left.

Notes that are written on the middle line can have their stems going up or down.

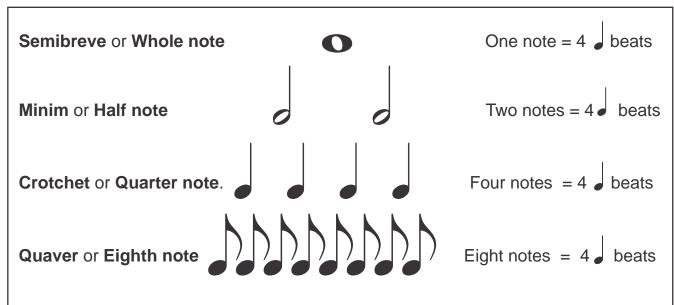



Turn two semibreves into minims.
Can you turn three minims into crotchets?



Name		•••
------	--	-----

Note Properties





Tick the corr	ect answer	s and	cross	the	incorrect	answers

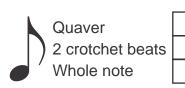
Crotchet
Whole note
One crotchet beat

Half note

Minim

4 crotchet beats





4 crotchet beats

Draw a note that is worth 4 crotchet beats	Draw a minim	Draw a quarter note
Draw an eighth note	Draw a note that is worth one crotchet beat	Draw a semibreve
Draw two notes that add up to one crotchet beat	Draw a half note	Draw two notes that add up to two crotchet beats



Writing Music

The notes in each bar have to add up to four beats. Can you decide which notes need to go in each bar?

4		
I)	= half
		of one be

= one

	of one beat beats beats
4	
4	
One note in the fourth space. One note in the second space. One note on the fifth line. One note on the third line.	3 notes { One minim on the fourth line. One quarter note in the first space. One crotchet on the second line.
104	

3 notes { One dotted minim in the third space. Two quavers together in the first space.


One whole note on the first line.

How many crotchets are there on this sheet?



Can you help three of these notes to FIND THE WAY HOME?


Draw the correct notes in their boxes first. You can find all of them in the circle on this page.





Name	
------	--

Crossword Puzzle





Let's Learn About Notes

Sheet 9

Name

Counting Notes

Notes that add up to one crotchet beat:

One crotchet, or quarter note, gets one beat.



Two quavers, or quarter notes, together get the same number of beats as one crotchet.

One beat






Four semiquavers, or 16th notes, get the same number of beats as one crotchet.

One beat



How many crotchets are on this sheet?

Draw the note that makes these groups add up to one crotchet beat



Each group has to add up to one crotchet beat. Cross out any notes that are not needed.











Draw a quaver

Draw a semiquaver

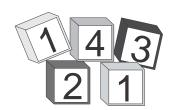


Draw two semiquavers joined

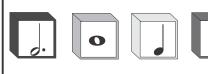


Name

Notes and Beats in 4 time




Match the NOTE blocks and BEAT blocks together.





Draw lines joining the notes with the correct beats.



This note is a

This note is a

Can you draw TWO of these notes joined together?

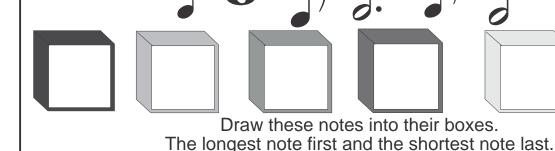


Can you draw FOUR of these notes joined together?





Can you draw notes in the NOTE blocks to make pairs?





Find the names of each of these notes. Write all the remaining letters below in the same order. They spell a message.

0	0		C i	h	e i	е	t	s e m i	i	<i>d</i> .
	e d	e s a	s t	a w e	m o	q u a	e q s	b r e	a u j	
	n i	q	u e	a t	v h	e r	r e	e r		
	- — - —	_		 -		 	 -		 	

Double Puzzle

Whole note					
quarter note					
16th note					
dotted minim					
crotchet					
half note					
two quavers joined					
four semiquavers joined					

Draw These

Draw the longest note.

Draw the shortest note.



Write both names for these notes.

Note Identification



Trace these notes Use your coloured pencils Draw a semibreve in a space and a minim on a line. to trace and colour: Semibreves blue Minims green Crotchets red Quavers orange Semiguavers purple Draw four crotchets. Two with stems going up and two with stems going down How many did you find? Semibreves Minims Quavers Draw one quaver on the 4th line Crotchets Semiquavers..... and one semiquaver in the 1st space.



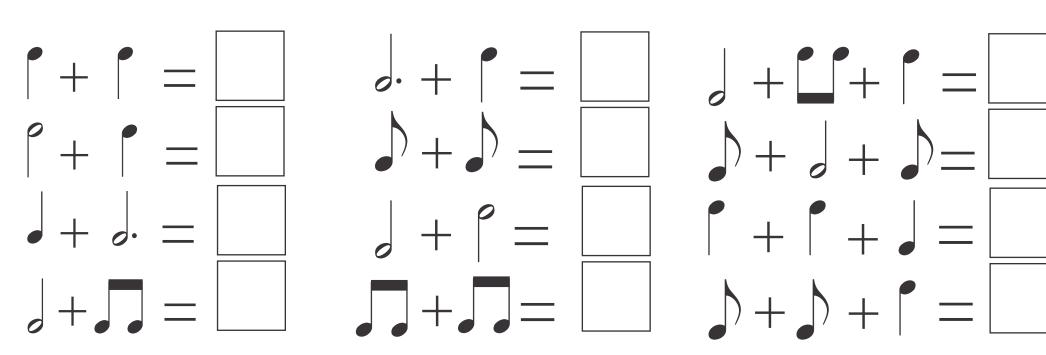
Name

Are you good at adding up?

Choose from the answer boxes at the bottom of this sheet.

Cross out each answer as you use it. Use each answer only once.





Can you solve this problem?

If you turned every minim on this sheet into crotchets,

how many crotchets would there be?

Here are your answer boxes:























