Manilla Central School



Stage 1 Home Learning

Term 3, Week 6 2021

Name:

Timetable: Term 3 Week 6

Time	Monday	Tuesday	Wednesday	Thursday	Friday
9:10-10:10	English Phonics Camera Words Vocabulary Brain Break + Crunch n' Sip	English Phonics Camera Words Vocabulary Brain Break + Crunch n' Sip	English Phonics Camera Words Vocabulary Brain Break + Crunch n' Sip	English Phonics Camera Words Handwriting Brain Break + Crunch n' Sip	English Phonics Camera Words Handwriting Brain Break + Crunch n' Sip
10:10-11:10	Handwriting Reading & Comprehension Writing Task Reading Eggs	Handwriting Reading & Comprehension Writing Task Reading Eggs	Handwriting Reading & Comprehension Writing Task Reading Eggs	Reading & Comprehension Writing Task Reading Eggs	Reading & Comprehension Writing Task Reading Eggs
Break					
11:40-11:50	Storyline Online	Storyline Online	Storyline Online	Storyline Online	Storyline Online
11:50-12:40	Mathematics: Number Talk Numeral Formation Booklet Activity	Mathematics: Number Talk Numeral Formation Booklet Activity	Mathematics: Number Talk Numeral Formation Booklet Activity	Mathematics: Number Talk Numeral Formation Booklet Activity	Mathematics: Number Talk Numeral Formation Booklet Activity
12:40-1:40	Fltness	Fitness	Fitness	Fitness	Mindfulness
Break					
2:10-2:20	DEAR	DEAR	DEAR	DEAR	DEAR
2:10-3:10	Unit of Inquiry Uluru	Unit of Inquiry HSIE/Science	Unit of Inquiry HSIE/Science	PD/H/PE	MUSIC

Manilla Central School



Stage 1

MONDAY

Phonics

Learning Intention: We are learning to read and write our phonemes in words.

Success Criteria: We will be able to use our phonemes to read, make and spell the following words.

ACTIVITY 1: - Practise saying your phonemes.

ACTIVITY 2: - Practise writing your phonemes on a whiteboard.

ACTIVITY 3: - Complete one activity in your Phonics Booklets each

day.

Group 1	Group 2
Mrs Aloston	Mrs Holzigal
ck.ng.qu, x	o oa ow o-e ough
Write your phonemes neatly:	Write your phonemes neatly:

How I feel about my work today ...







Camera Word Activity Grid

My words for this week are:

blood flood buy

Use your camera words from this week to complete the activities below.



write your words, three times each.

Write your words with **red** vowels and blue consonants.

Write your words on the computer and

them out.

Use magnetic letters or scrabble tiles to spell each of your words.







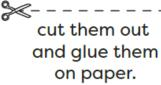
Write your words in a pyramid:







Find your words in magazines or newspapers then



Draw a picture and



your words in the picture.

Write a sentence for each of your words.



Write your words in alphabetical order.








Camera Words

Learning Intention: We are learning to read and write our camera words automatically.

Success Criteria: We will be able to read the words and write them from memory.

Use your camera words from this week to complete one of the activities in the grid .



Vocabulary

Learning Intention: We are learning to define new words to support our Unit of Inquiry.

Success Criteria: We will define the words using the Frayer model. We will describe what it is, what it is not and draw an image to help us remember the word.

Word	What It is
globe	
Draw it	What it is not

How I feel about my work today

Handwriting

Learning Intention: We are learning to correctly form our letters in NSW foundation font.

Success Criteria: We will trace each initial letter and then continue the same formation, with spaces, until the end of the line.

Reading

Learning Intention: We are learning to read and understand text.

Success Criteria: We will use a range of strategies to decode and understand text.

Task:

Look at the text and predict what YOU think it will be about using the title and pictures (if there are any) to help.


Write a sentence OR draw a picture to outline your prediction:

Writing

Learning Intention: We are learning to write information reports.

Success Criteria: We will draw a picture of Uluru.






Number Talk

Learning Intention: We are learning to identify differences in shapes and explain why ONE shape doesn't belong.

Success Criteria: We will be able to explain why ONE shape doesn't belong by giving a reason using the correct positional language.



How I feel	about my w	vork today
		_
		()
()	()	

Numeral Practise

Learning Intention: We are learning to correctly form our numerals in NSW foundation font.

Success Criteria: We will trace each initial numeral and then continue the same formation, with spaces, until the end of the line.

0		
2		
		
- 		
5		
<u>-6</u>		
<u> </u>		
8		
4		



Mathematics Activity 1

Learning Intention: We are learning to double numbers.

Success Criteria: We will roll one dice and double the number thrown.

Mathematics Activity 2

Learning Intention: We are learning to use a range of additive strategies.

Success Criteria: We will be able to use our knowledge of doubles to add two numbers.

kome _)	Date	7.5
RIE	DOC	IBLE	S
(doubles	doub	les+1
8+8=_	9+9=	8+9=	4+4=
6+7=_	7+8=	7+7=	9+10=
6+6=_	3+4=	4+5=_	3+3=

PD/H/PE

Learning Intention: We are learning to throw and catch a ball.

Success Criteria: We will be able to throw a small ball against the wall and catch it.

Task: Throw a ball twenty times against an outside wall. Practice throwing it as a chest pass and an under arm throw. Can you catch the ball with one hand?



Visual Arts

Learning Intention: We are learning to create art using a range of materials.

Success Criteria: We will create a scene of Uluru using a range of materials.

Task:

Using materials found around your home e.g. either crayon, pencil or even coloured paper create a scene of Uluru.






Colour

DEAR

Drop Everything And Read!!

Learning Intention: We are learning to read for extended periods of time.

Success Criteria: We will be able to maintain sustained reading for at least 10 minutes.



About my book

Title:

Author:

Time I read for:

Manilla Central School



Stage 1

TUESDAY

Phonics

Learning Intention: We are learning to read and write our phonemes in words.

Success Criteria: We will be able to use our phonemes to read, make and spell the following words.

ACTIVITY 1: Practise saying your phonemes.

ACTIVITY 2: Practise writing your phonemes on a whiteboard.

ACTIVITY 3: Complete one activity in your Phonics Booklets each

day.

Group 1	Group 2
Mrs Alston	Mrs Holzigal
x ng qu ck	oe ow o oa ough
Write your phonemes neatly:	Write your phonemes neatly:

How I feel about my work today ..







Camera Word Activity Grid

My words for this week are:

flood blood buy

Use your camera words from this week to complete the activities below.



write your words, three times each.

Write your words with **red** vowels and blue consonants.

Write your words on the computer and

them out.

Use magnetic letters or scrabble tiles to spell each of your words.







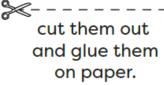
Write your words in a pyramid:







Find your words in magazines or newspapers then



Draw a picture and



your words in the picture.

Write a sentence for each of your words.



Write your words in alphabetical order.







Camera Words

Learning Intention: We are learning to read and write our camera words automatically.

Success Criteria: We will be able to read the words and write them from memory.

Use your camera words from this week to complete one of the activities in the grid .



Vocabulary

Learning Intention: We are learning to define new words to support our Unit of Inquiry.

Success Criteria: We will define the words using the Frayer model. We will describe what it is, what it is not and draw an image to help us remember the word.

Word		What It is	
	map		
Draw it		What it is not	



Handwriting

Learning Intention: We are learning to correctly form our letters in NSW foundation font.

Success Criteria: We will trace each initial letter and then continue the same formation, with spaces, until the end of the line.

Z	
£	

Reading

Learning Intention: We are learning to read and understand text.

Success Criteria: We will use a range of strategies to decode and understand text.

Task:

Read the text. Highlight or circle any words that you don't know how to pronounce or what they mean.


Write the words below and if you have a dictionary
or access to the internet, research what these words
mean:

\ 4		•	•	•	
١,	M	r		Ю	
v	v				q
•	•				
					-

Learning Intention: We are learning to write information reports.

Success Criteria: We will write a title, leave a line blank and introduce the topic by writing 2-3 sentences outlining what it is.

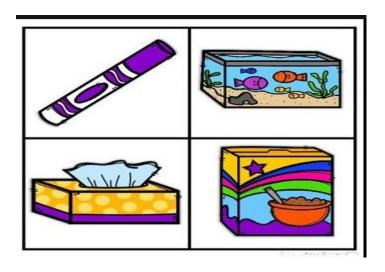
This weeks topic is Uluru. Write a title and then write sentences outlining **where** it is.



Number Talk

Learning Intention: We are learning to identify differences in shapes and explain why ONE shape doesn't belong.

Success Criteria: We will be able to explain why ONE shape doesn't belong by giving a reason using the correct positional language.



How I feel about my work today ...

Numeral Practise

Learning Intention: We are learning to correctly form our numerals in NSW foundation font.

Success Criteria: We will trace each initial numeral and then continue the same formation, with spaces, until the end of the line.

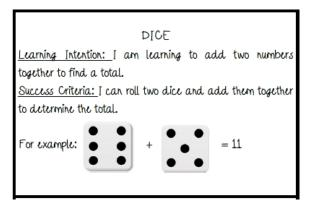
0		
2		
3		
- II-		
<u></u>		
<u> </u>		
8		
4		




Mathematics Activity 1

Learning Intention: We are learning to add two numbers together to find a total.

Success Criteria: We will roll one dice twice, and add them together to determine the total.






Mathematics Activity 2

Learning Intention: We are learning to use a range of additive strategies.

Success Criteria: We will be able to use doubles add 1 to add numbers.



3 = Yellow

5 = Orange

7 = Red

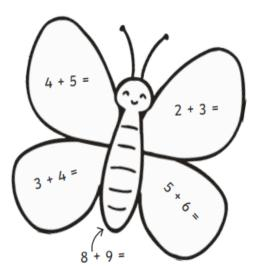
9 = Pink

11 = Purple

13 = Blue

15 = Green

17 = Brown



PD/H/PE

Learning Intention: We are learning to build endurance

Success Criteria: We will be able to run around the house three times.

Task: Can you run around your house three times in 2 minutes? Maybe you can run more than three times.

Ask someone to time your laps.





Visual Arts

Learning Intention: We are learning to create art using a range of materials.

Success Criteria: We will create a scene of Uluru using dots.

Task:

Using materials from home draw a pictue of Uluru. In the background use dots to create.



Australian Cities

f i u p α d α α α m f b k y g u n 0 u g b g е е 0 0 h ρi b d α 0 r α е b b b S m r S е d y S α m n α u d d p α е α С r d b k е t g 0 m α b t g 0 u m r n d d f b S S u d d m S y n е y 0

Sydney Canberra Melbourne


Perth Darwin Brisbane Geelong Hobart Adelaide

DEAR

Drop Everything And Read!!

Learning Intention: We are learning to read for extended periods of time.

Success Criteria: We will be able to maintain sustained reading for at least 10 minutes.



About my book

Title:

Author:

Time I read for:

Unit of Inquiry

Learning Intention: We are learning about Australian places.

Success Criteria: We will identify 3 Australian places and draw a picture of them.

Task: List 3 Australian places and draw an activity that you could do at each place that makes them unique.

Name of place	Activities

Manilla Central School



Stage 1

WEDNESDAY

Phonics

Learning Intention: We are learning to read and write our phonemes in words.

Success Criteria: We will be able to use our phonemes to read, make and spell the following words.

ACTIVITY 1: Practise saying your phonemes. Group 3-

ACTIVITY 2: Practise writing your phonemes on a whiteboard.

ACTIVITY 3: Complete one activity in your Phonics Booklets each

day.

Group 1	Group 2
Mrs Alston	Mrs Holzigal
X ng qu ck	oe ow o-e oa ough
Write your phonemes neatly:	Write your phonemes neatly:

How I feel about my work today ...







Camera Word Activity Grid

My words for this week are:

flood blood buy

Use your camera words from this week to complete the activities below.



write your words, three times each.

Write your words with **red** vowels and blue consonants.

Write your words on the computer and

them out.

Use magnetic letters or scrabble tiles to spell each of your words.







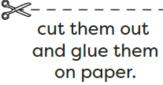
Write your words in a pyramid:







Find your words in magazines or newspapers then



Draw a picture and



your words in the picture.

Write a sentence for each of your words.



Write your words in alphabetical order.








Camera Words

Learning Intention: We are learning to read and write our camera words automatically.

Success Criteria: We will be able to read the words and write them from memory.

Use your camera words from this week to complete one of the activities in the grid .



Vocabulary

Learning Intention: We are learning to define new words to support our Unit of Inquiry.

Success Criteria: We will define the words using the Frayer model. We will describe what it is, what it is not and draw an image to help us remember the word.

Word	What It is
world	
Draw it	What it is not

How I feel about my work today

Handwriting

Learning Intention: We are learning to correctly form our letters in NSW foundation font.

Success Criteria: We will trace each initial letter and then continue the same formation, with spaces, until the end of the line.

•	
_ 	

Reading


Learning Intention: We are learning to read and understand text.

Success Criteria: We will use a range of strategies to decode and understand text.

Task:

Read the text. Practise your fluency (how smooth you read).

Remember: WE DON'T WANT TO SOUND LIKE A ROBOT.



	•	• •		
w	r		n	
W				u
				\supset

Learning Intention: We are learning to write information reports.

Success Criteria: We will write 2-3 sentences outlining its features.

This weeks topic is Uluru. Write 2-3 sentences outlining its features


Live T Seel about my work today



Number Talk

Learning Intention: We are learning to identify differences in shapes and explain why ONE shape doesn't belong.

Success Criteria: We will be able to explain why ONE shape doesn't belong by giving a reason using the correct positional language.



How I feel about my work today ...

Numeral Practise

Learning Intention: We are learning to correctly form our numerals in NSW foundation font.

Success Criteria: We will trace each initial numeral and then continue the same formation, with spaces, until the end of the line.

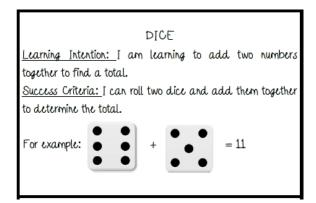
0		
1		
2		
3		
<u></u>		
6		
7		
		
<u> </u>		




Mathematics Activity 1

Learning Intention: We are learning to add two numbers together to find a total.

Success Criteria: We will roll one dice twice, and add them together to determine the total.






Mathematics Activity 2

Learning Intention: We are learning to broaden our understanding of 2D/3D shapes.

Success Criteria: We will be able to sort shapes according to their features.



PD/H/PE

Learning Intention: We are learning to throw and catch a ball.

Success Criteria: We will be able to throw a small ball against the wall and catch it.

Task: Throw a ball twenty times against an outside wall. Practice throwing it as a chest pass and an under arm throw. Can you catch the ball with one hand?




DEAR

Drop Everything And Read!!

Learning Intention: We are learning to read for extended periods of time.

Success Criteria: We will be able to maintain sustained reading for at least 10 minutes.



About my book

Title:

Author:

Time I read for:

Unit of Inquiry

Learning Intention: We are learning about Australian places.

Success Criteria: We will be able to identify the animals that live in the Southern and Northern hemispheres


Task:

Identify and draw 3 animals that only are found in each of the hemispheres. Can you explain why>

Southern Hemisphere

Northern Hemisphere

Mhàs



Manilla Central School



Stage 1

THURSDAY

Phonics

Learning Intention: We are learning to read and write our phonemes in words.

Success Criteria: We will be able to use our phonemes to read, make and spell the following words.

ACTIVITY 1: Practise saying all known phonemes.

ACTIVITY 2: - Practise writing your phonemes on a whiteboard.

ACTIVITY 3: - Complete one activity in your Phonics Booklets each

day.

Group 1	Group 2
Mrs Alston	Mrs Holzigal
X ng qu ck	Oe oa ow o-e ough
Write your phonemes neatly:	Write your phonemes neatly:

How I feel about my work today ...







Camera Word Activity Grid

My words for this week are:

flood blood buy

Use your camera words from this week to complete the activities below.



write your words, three times each.

Write your words with **red** vowels and blue consonants.

Write your words on the computer and

them out.

Use magnetic letters or scrabble tiles to spell each of your words.







Write your words in a pyramid:







Find your words in magazines or newspapers then

%----cut them out and glue them on paper.

Draw a picture and



your words in the picture.

Write a sentence for each of your words.



Write your words in alphabetical order.







Camera Words

Learning Intention: We are learning to read and write our camera words automatically.

Success Criteria: We will be able to read the words and write them from memory.

Use your camera words from this week to complete one of the activities in the grid .



Handwriting

Learning Intention: We are learning to correctly form our letters in NSW foundation font.

Success Criteria: We will trace each initial letter and then continue the same formation, with spaces, until the end of the line.

			<u> </u>
			_
			_
			_
•			<u> </u>

Reading

Learning Intention: We are learning to read and understand text.

Success Criteria: We will use a range of strategies to decode and understand text.

Task:

Read the text. Practise your fluency (how smooth you read). Remember: WE DON'T WANT TO SOUND LIKE A ROBOT.

Write a sentence stating if your prediction was correct. Remember it doesn't matter if it isn't correct....that's why it's called a prediction.

		•)	
M	W	r i	\mathbf{n}	\sim
W	v		in	u
•	•		 	\supset
				_

Learning Intention: We are learning to write information reports.

Success Criteria: We will write 2-3 sentences outlining its external features (what it is 'looks' like and 'feels' like).


This weeks topic is a '**Uluru**' Write 2-3 sentences outlining why people should visit.

How I feel about my work today ...

Number Talk

Learning Intention: We are learning to identify differences in shapes and explain why ONE shape doesn't belong.

Success Criteria: We will be able to explain why ONE shape doesn't belong by giving a reason using the correct positional language.



How I feel about my work today ...

Numeral Practise

Learning Intention: We are learning to correctly form our numerals in NSW foundation font.

Success Criteria: We will trace each initial numeral and then continue the same formation, with spaces, until the end of the line.


0		
1		
2		
3		
- i .		
- 		
<u></u>		
<u>6</u>		
<u> </u>		
8		
4		




Mathematics Activity 1

Learning Intention: We are learning to add two numbers together to find a total.

Success Criteria: We will roll one dice twice, and add them together to determine the total.



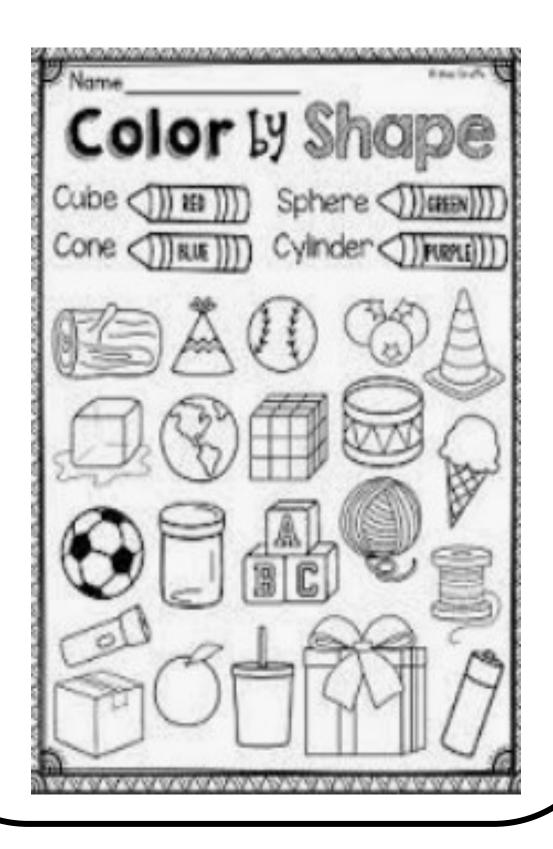


Mathematics Activity 2

Learning Intention: We are learning to broaden our understanding of 2D/3D shapes.

Success Criteria: We will be able to sort objects.

•



PD/H/PE

Learning Intention: We are learning to build endurance

Success Criteria: We will be able to run around the house three times.

Task: Can you run around your house three times in 2 minutes? Maybe you can run more than three times.

Ask someone to time your laps.



PD/H/PE

Learning Intention: We are learning to identify safe choices

Success Criteria: We will be able to outline actions that keep us and others safe.

Task: Draw a picture that shows you following a safety rule that you have at your house.


The safety rule I follow is _____

DEAR

Drop Everything And Read!!

Learning Intention: We are learning to read for extended periods of time.

Success Criteria: We will be able to maintain sustained reading for at least 10 minutes.



About my book

Title:

Author:

Time I read for:

Manilla Central School



Stage 1

FRIDAY

Phonics

Learning Intention: We are learning to read and write our phonemes in words.

Success Criteria: We will be able to use our phonemes to read, make and spell the following words.

ACTIVITY 1: Practise saying all known phonemes.

ACTIVITY 2: Practise writing your phonemes on a whiteboard.

ACTIVITY 3: Complete one activity in your Phonics Booklets each

day.

Group 1	Group 2
Mrs Alston	Mres Holzigal
X ng qu ck	oa oe ow o-e ough
Write your phonemes neatly:	Write your phonemes neatly:

How I feel about my work today ...







Camera Word Activity Grid

My words for this week are:

flood blood buy

Use your camera words from this week to complete the activities below.



write your words, three times each.

Write your words with **red** vowels and blue consonants.

Write your words on the computer and

them out.

Use magnetic letters or scrabble tiles to spell each of your words.








Write your words in a pyramid:







Find your words in magazines or newspapers then



Draw a picture and



your words in the picture.

Write a sentence for each of your words.



Write your words in alphabetical order.







Camera Words

Learning Intention: We are learning to read and write our camera words automatically.

Success Criteria: We will be able to read the words and write them from memory.

Use your camera words from this week to complete one of the activities in the grid .



Handwriting

Learning Intention: We are learning to correctly form our letters in NSW foundation font.

Success Criteria: We will trace each initial letter and then continue the same formation, with spaces, until the end of the line.

.	
n.i	
_ <i>.j</i>	


Reading

Learning Intention: We are learning to read and understand text.

Success Criteria: We will use a range of strategies to decode and understand text.

Task:

Read the text again, and then answer the questions that go with the text to show that you understand what you have read.



` ^ /	•	• •		
W	ri		n	
W W				u
				\mathbf{I}

Learning Intention: We are learning to write information reports.

Success Criteria: We will write 2-3 sentences outlining the importance of Uluru to Aboriginal people.

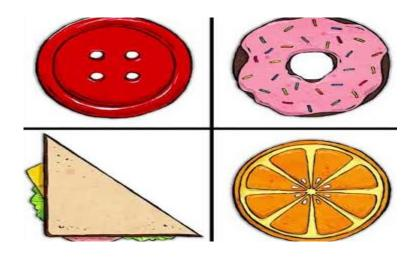
Write 2-3 sentences about the importance of Uluru to Aboriginal people.

How I feel about my work today ...

Number Talk

Learning Intention: We are learning to identify differences in shapes and explain why ONE shape doesn't belong.

Success Criteria: We will be able to explain why ONE shape doesn't belong by giving a reason using the correct positional language.



How I feel about my work today ...

Numeral Practise

Learning Intention: We are learning to correctly form our numerals in NSW foundation font.

Success Criteria: We will trace each initial numeral and then continue the same formation, with spaces, until the end of the line.


0		
2		
		
- 		
5		
<u>-6</u>		
<u> </u>		
8		
4		




Mathematics Activity 1

Learning Intention: We are learning to add two numbers together to find a total.

Success Criteria: We will roll one dice twice, and add them together to determine the total.





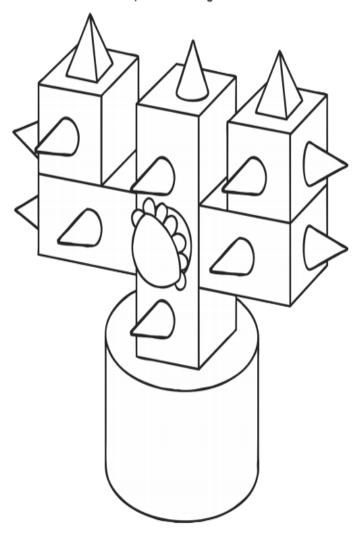
Mathematics Activity 2


Learning Intention: We are learning to broaden our understanding of 2D/3D shapes.

Success Criteria: We will be able to identify 2D/3d shapes.

Use the key to colour in the 3D shapes correctly.

	Key				
Shape	Name	Colour			
		blue			
		yellow			
		purple			
		green			
		orange			
		red			





Music

Learning Intention: We are learning to appreciate music and different types.

Success Criteria: We will be able to sing the Lyrics to an Australian country music song.

Task:

Mrs Holzigal's class:Ask mum or dad to find "G'day G'day on a device. Perform the song to them.




Mrs Alston's class: Ask mum or dad to find the song you have enjoyed learning this term on their device. Can you sing along to it in front of an audience?

DEAR

Drop Everything And Read!!

Learning Intention: We are learning to read for extended periods of time.

Success Criteria: We will be able to maintain sustained reading for at least 10 minutes.



About my book

Title:

Author:

Time I read for:

Developmental Play

Learning Intention: We are learning to be creative through play.

Success Criteria: We will be able to play happily to reward ourselves (and our parents) for all of our hard work this week.

