# **Manilla Central School**



# Stage 1 Home Learning

Week 7, Term 3 2021

Name:

# Timetable: Term 3 Week 7

Time	Monday	Tuesday	Wednesday	Thursday	Friday
9:10-10:10	English Phonics Camera Words Vocabulary Brain Break + Crunch n' Sip	English Phonics Camera Words Vocabulary Brain Break + Crunch n' Sip	English Phonics Camera Words Vocabulary Brain Break + Crunch n' Sip	English Phonics Camera Words Handwriting Brain Break + Crunch n' Sip	English Phonics Camera Words Handwriting Brain Break + Crunch n' Sip
10:10-11:10	Handwriting Reading & Comprehension Writing Task	Handwriting Reading & Comprehension Writing Task	Handwriting Reading & Comprehension Writing Task	Reading & Comprehension Writing Task	Reading & Comprehension Writing Task
Break					
11:40-11:50	Storyline Online	Storyline Online	Storyline Online	Storyline Online	Storyline Online
11:50-12:40	<b>Mathematics:</b> Number Talk Numeral Formation Booklet Activity	<b>Mathematics:</b> Number Talk Numeral Formation Booklet Activity			
12:40-1:40	Fltness	Fitness	Fitness	Fitness	Drama
Break					
2:10-2:20	DEAR	DEAR	DEAR	DEAR	DEAR
2:10-3:10	<b>Unit of Inquiry</b> Uluru	<b>Unit of Inquiry</b> HSIE/Science	<b>Unit of Inquiry</b> HSIE/Science	PD/H/PE	Developmental Play

# **Manilla Central School**



Stage 1

MONDAY

# **Phonics**

**Learning Intention:** We are learning to read and write our phonemes in words.

**Success Criteria:** We will be able to use our phonemes to read, make and spell the following words.

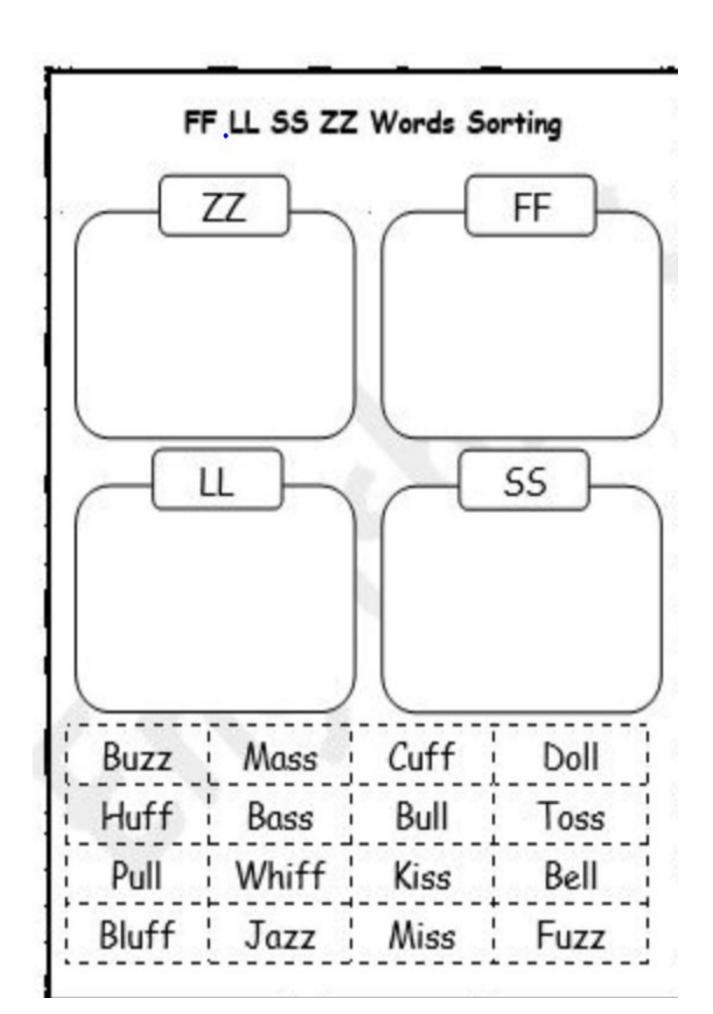
**ACTIVITY 1: - Practise saying your phonemes.** 

**ACTIVITY 2:** - Practise writing your phonemes on a whiteboard.

**ACTIVITY 3:** - Complete activity sheet

Group 1	Group 2
Mrs Aloston	Mrs Holzigal
II ss zz ff	ai ay ay a-e
Write your phonemes neatly:	Write your phonemes neatly:

Task: Write each word into the correct phoneme box.



### Phonics - ay, ai, a-e Words

The long vowel sound for 'a' can be made in 3 ways:



Read these words: (you can circle them in different colours depending on how the 'a' sound is made)

rain clay today pray plain lake daisy say day mail bake stay tray snail wave may take rail chain face tail train case race drain

Write the words in this table, think about how the 'a' sound is made.

αγ	<u>ai</u>	<u>a-e</u>
say	rain	make

Choose a word from each column and write a sentence for it.

# **Camera Word Activity Grid**

My words for this week are:

# busy build built

Use your camera words from this week to complete the activities below.



write your words, three times each.

Write your words with **red** vowels and blue consonants.

Write your words on the computer and

them out.

Use magnetic letters or scrabble tiles to spell each of your words.







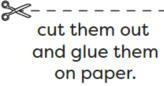
Write your words in a pyramid:







Find your words in magazines or newspapers then



Draw a picture and



your words in the picture.

Write a sentence for each of your words.



Write your words in alphabetical order.







# **Camera Words**

**Learning Intention:** We are learning to read and write our camera words automatically.

**Success Criteria:** We will be able to read the words and write them from memory.

Use your camera words from this week to complete one of the activities in the grid .

# Vocabulary

**Learning Intention:** We are learning to define new words to support our Unit of Inquiry.

**Success Criteria:** We will define the words using the Frayer model. We will describe what it is, what it is not and draw an image to help us remember the word.

Word	What It is
Pacific	
Ocean	
Draw it	What it is not



# Handwriting

**Learning Intention:** We are learning to correctly form our letters in NSW foundation font.

Success Criteria: We will trace each initial letter and then continue the same formation, with spaces, until the end of the line.

### **Sentence Work**

**Learning Intention:** We are learning to create meaning from words.

**Success Criteria:** We will be able to unscramble words in order to create meaning in a sentence.

Task: Unscramble the words to create a sentence and draw a picture.

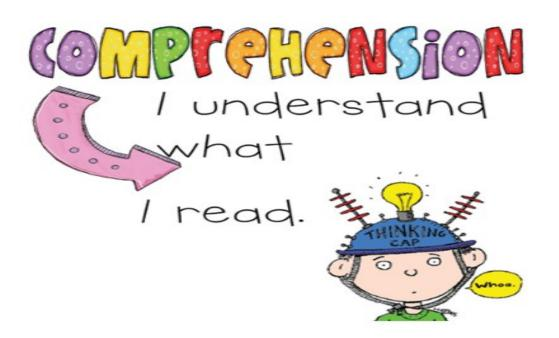
This activity is in your second booklet.

# Reading

**Learning Intention:** We are learning to read and understand text.

**Success Criteria:** We will use a range of strategies to decode and understand text.

**Task:** Read the text in your booklet and answer the questions using a sentence.



# Writing

**Learning Intention:** We are learning to write information reports.

**Success Criteria:** We will draw a picture of Rottnest Island, WA.



# **Number Talk**

**Learning Intention:** We are learning to identify number combinations of a target number.

**Success Criteria:** We will be able to use our knowledge of numbers to write a number sentence that has the answer of the target number.



# **Numeral Practise**

**Learning Intention:** We are learning to correctly form our numerals in NSW foundation font.

**Success Criteria:** We will trace each initial numeral and then continue the same formation, with spaces, until the end of the line.

0	
<del></del>	
3	
6	
<u> </u>	
8	
4	

# **Mathematics Activity 1**


**Learning Intention:** We are learning to add three numbers

**Success Criteria:** We will roll one dice three times and find the total.

# **Mathematics Activity 2**

**Learning Intention:** We are learning to use a range of subtractionstrategies.

**Success Criteria:** We will be able to use a number line to solve subtraction problems.



### PD/H/PE- Fitness

Learning Intention: We are learning to throw a ball using a chest pass.

Success Criteria: We will be able to throw a ball against the wall using a chest pass.

Task: Throw a ball twenty times against an outside wall. Practice throwing it as a chest pass.

# **Basket**



Perform as many chest passes at the wall as you can in 30 secs!

### Stage One

- ✓ Bring ball to chest
- Take a step forward with your dominant foot

### Stage Two

- ✓ Shift weight onto forward foot
- Extend arms pushing ball directly at the target

#### Stage Three

- ✓ Extend arms fully
- Flick wrists outwards

# **Visual Arts**

**Learning Intention:** We are learning to follow instructions to draw a Quokka

**Success Criteria:** We will be able to create a drawing of a Quokka.

### Task:

On a device find you tube Art for klds Hub—How to Draw a Quokka. Follow instructions .




# End of Day—mIndfulness

# **DEAR**

# **Drop Everything And Read!!**

**Learning Intention:** We are learning to read for extended periods of time.

**Success Criteria:** We will be able to maintain sustained reading for at least 10 minutes.



About my book

Title:

Author:

Time I read for:

# **Manilla Central School**



Stage 1

# TUESDAY

# **Phonics**

**Learning Intention:** We are learning to read and write our phonemes in words.

**Success Criteria:** We will be able to use our phonemes to read, make and spell the following words.

**ACTIVITY 1**: Practise saying your phonemes.

**ACTIVITY 2:** Practise writing your phonemes on a whiteboard.

**ACTIVITY 3:** Complete activity sheet.

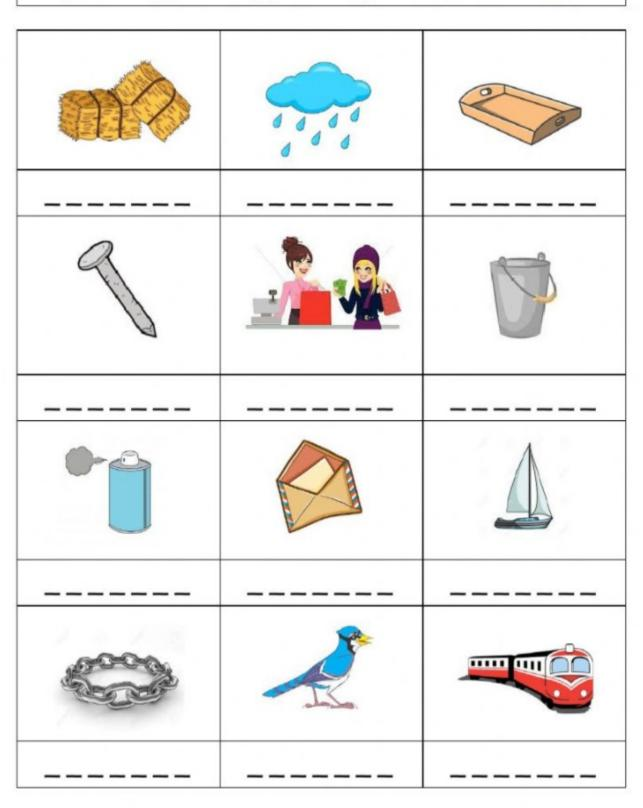
Group 1	Group 2
Mrs Alston	Mrs Holzigal
Il zz ff ss	ai ay a-e a
Write your phonemes neatly:	Write your phonemes neatly:

Name		Date
Look at each pic end of the word	ture. What sound o	lo you hear at the
	OFF CHY	<u></u>
		30
	<u></u>	
69	N. ZZZŽ	23/2

### Phonics - Regular Double Vowels ai/ay

Say the name of each picture. Find the word in the list that names it. Write the word on the line.

sail spray mail train chain tray pail pay jay hay rain nail



# **Camera Word Activity Grid**

My words for this week are:

# busy build built

Use your camera words from this week to complete the activities below.



write your words, three times each.

Write your words with **red** vowels and blue consonants.

Write your words on the computer and

them out.

Use magnetic letters or scrabble tiles to spell each of your words.







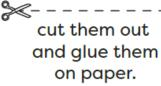
Write your words in a pyramid:







Find your words in magazines or newspapers then



Draw a picture and



your words in the picture.

Write a sentence for each of your words.



Write your words in alphabetical order.







# **Camera Words**

**Learning Intention:** We are learning to read and write our camera words automatically.

**Success Criteria:** We will be able to read the words and write them from memory.

Use your camera words from this week to complete one of the activities in the grid .

# Vocabulary

**Learning Intention:** We are learning to define new words to support our Unit of Inquiry.

**Success Criteria:** We will define the words using the Frayer model. We will describe what it is, what it is not and draw an image to help us remember the word.

Word	What It is
Indian	
Ocear	1
Draw it	What it is not
	How I feel about my work today

# Handwriting

**Learning Intention:** We are learning to correctly form our letters in NSW foundation font.

**Success Criteria:** We will trace each initial letter and then continue the same formation, with spaces, until the end of the line.

<u> </u>
<u> </u>
<u>_</u>
<u> </u>
<u> </u>

# **Sentence Work:**

**Learning Intention:** We are learning to create meaning in a sentence.

**Success Criteria:** We will be able to unscramble words to create a sentence that makes sense.

Task: Put the words in the correct order.

This activity is in your second booklet.

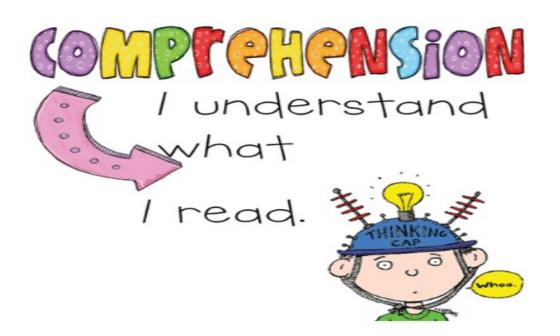
# Reading

**Learning Intention:** We are learning to read and understand text.

**Success Criteria:** We will use a range of strategies to decode and understand text.

### Task:

Read the text in your booklet and answer the questions.



# Writing

**Learning Intention:** We are learning to write information reports.


**Success Criteria:** We will write a title, leave a line blank and introduce the topic by writing 2-3 sentences outlining what it is.

This weeks topic is Rottnest Island. Write a title and then write sentences outlining where it is. Ningaloo Western Australia

## **Number Talk**

**Learning Intention**: We are learning to identify number combinations of a target number.

**Success Criteria:** We will be able to use our knowledge of numbers to write a number sentence that has the answer of the target number.



# **Numeral Practise**

**Learning Intention:** We are learning to correctly form our numerals in NSW foundation font.

**Success Criteria:** We will trace each initial numeral and then continue the same formation, with spaces, until the end of the line.

0		
2		
3		
***************************************		
8		
9		



# **Mathematics Activity 1**

**Learning Intention:** We are learning to add three numbers

**Success Criteria:** We will roll one dice three times and find the total.

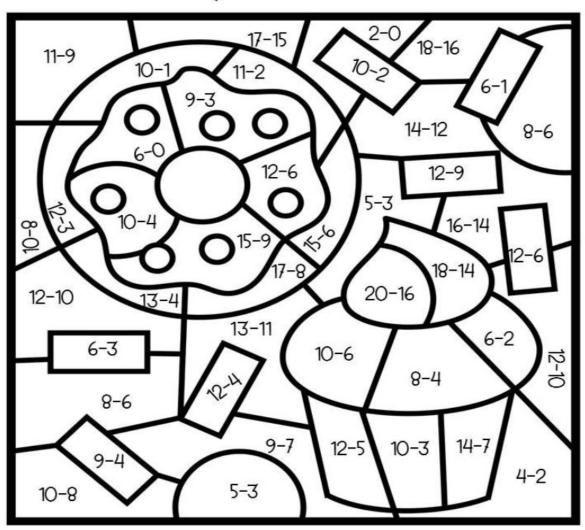
\_\_\_+\_\_+\_\_=\_\_

# **Mathematics Activity 2**

**Learning Intention:** We are learning to use a range of subtraction strategies.

**Success Criteria:** We will be able to subtract the smallest number from the largest number to find the total.

# Color by Subtraction



blue - 7 purple - 4 yellow -2 green - 8 orange - 5 pink - 6 brown - 9 white - 3

#### PD/H/PE—Fitness

Learning Intention: We are learning to build endurance

Success Criteria: We will be able to run around the house three times.

Task: Can you run around your house three times in 2 minutes? Maybe you can run more than three times.

Ask someone to time your laps.



## **Unit of Inquiry**

**Learning Intention:** We are learning to identify the features of the local park.

**Success Criteria:** We will create a brochure about the local park.

#### Task:

Your job is to create a brochure about the Bird Park in Manilla.

You need to show people where it is by drawing a map of the Main St.

# Happy Book Week—Mindfulness colouring




#### **DEAR**

## **Drop Everything And Read!!**

**Learning Intention:** We are learning to read for extended periods of time.

**Success Criteria:** We will be able to maintain sustained reading for at least 10 minutes.



About my book

Title:

Author:

Time I read for:

## **Manilla Central School**



Stage 1

## WEDNESDAY

## **Phonics**

**Learning Intention:** We are learning to read and write our phonemes in words.

**Success Criteria:** We will be able to use our phonemes to read, make and spell the following words.

**ACTIVITY 1**: Practise saying your phonemes.

**ACTIVITY 2:** Practise writing your phonemes on a whiteboard.

**ACTIVITY 3:** Complete one activity in your Phonics Booklets each

day.

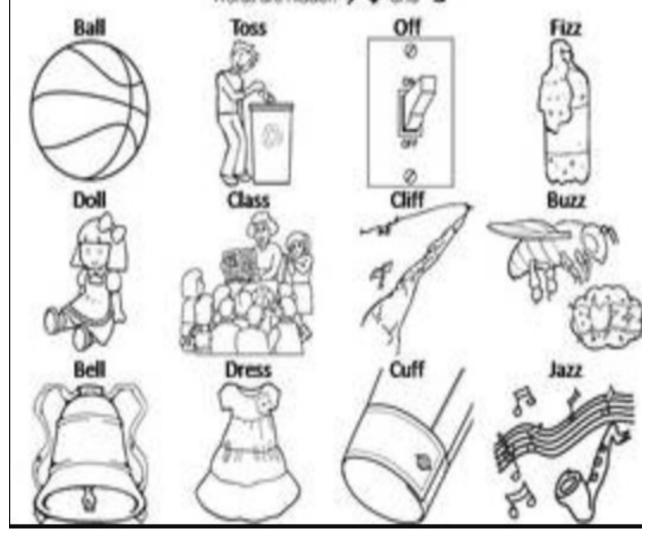
Group 1	Group 2	
Mrs Alston	Mrs Holzigal	
LI zz ff ss	ai ay a-e a	
Write your phonemes neatly:	Write your phonemes neatly:	

## Name:

## **Double Consonant Endings**

M Q J I G M I D L N B C W U F M D F
O T Z Q V P T I V S A L V I U P O S
Z N W W S M B E L L L I E E C W L N
V Y Y Z T P E D J I L F H D A O L E
S J V D U Y Y V R X D F Z M O Y G R
T C U F F M L Y C E T T W N B P J T
C L Q J F O E W Q R S O F H B T C I
I V O F F Q O Q X Q P S S I E L Z R
R P B R C L A S S J A Z Z S Z O G U
C C X B U Z Z U U M H W A S R Z X C
E I V H C N H S R H R G P T A Q C A
J D H B W V H O I C Z I R U B V T Y

Words are hidden → ↓ and IJ





## **Camera Word Activity Grid**

My words for this week are:

## busy build built

Use your camera words from this week to complete the activities below.



write your words, three times each.

Write your words with **red** vowels and blue consonants.

Write your words on the computer and

them out.

Use magnetic letters or scrabble tiles to spell each of your words.








Write your words in a pyramid:







Find your words in magazines or newspapers then



Draw a picture and



your words in the picture.

Write a sentence for each of your words.



Write your words in alphabetical order.







## **Camera Words**

**Learning Intention:** We are learning to read and write our camera words automatically.

**Success Criteria:** We will be able to read the words and write them from memory.

Use your camera words from this week to complete one of the activities in the grid .

## Vocabulary

**Learning Intention:** We are learning to define new words to support our Unit of Inquiry.

**Success Criteria:** We will define the words using the Frayer model. We will describe what it is, what it is not and draw an image to help us remember the word.

Word	What It is
feature	
Draw it	What it is not

How I feel about my work today

## Handwriting

**Learning Intention:** We are learning to correctly form our letters in NSW foundation font.

**Success Criteria:** We will trace each initial letter and then continue the same formation, with spaces, until the end of the line.

•	
_ <del></del>	

## **Punctuation**

**Learning Intention:** We are learning to use correct punctuation.

**Success Criteria:** We will be able to identify the correct punctuation at the end of a sentence.

**Task:** Identify the correct punctuation at the end of a sentence using a . ? or !

- 1. Where is the bathroom
- 2. It is so cold in here
- 3. I wear a jumper in Winter
- 4. Your friend is nice
- 5. When is it dinner time
- 6. I love this story
- 7. Are you finished with the green pencil
- 8. I have a pet cat
- 9. Where can I put this
- 10. Help


## Reading

**Learning Intention:** We are learning to read and understand text.

**Success Criteria:** We will use a range of strategies to decode and understand text.

#### Task:

Read text from booklet and complete questions using sentences.



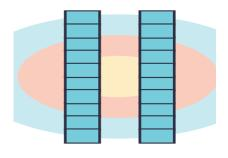
## Writing

•••••
<b>Learning Intention:</b> We are learning to write information reports.
<b>Success Criteria:</b> We will write 2-3 sentences outlining its features.
This weeks topic is Rottnest Island. Write 2-3 sentences outlining its features

## **Number Talk**

**Learning Intention**: We are learning to identify number combinations of a target number.

**Success Criteria:** We will be able to use our knowledge of numbers to write a number sentence that has the answer of the target number.



## **Numeral Practise**

**Learning Intention:** We are learning to correctly form our numerals in NSW foundation font.

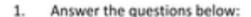
**Success Criteria:** We will trace each initial numeral and then continue the same formation, with spaces, until the end of the line.

0	
<del></del>	
3	
6	
8	
4	

## **Mathematics Activity 1**

#### MATHS WORKSHEET

#### **Numbers and Patterns**





a)	What number comes after 42?	
b)	What number comes before 19?	
c)	What number comes before 38?	_
d)	What number comes after 27?	
e)	What number comes before 30?	

f) Between 10 and 12 is? \_\_\_\_\_

3. Write these numbers in order from largest to smallest:

2. Write these numbers in order from smallest to largest:

Draw the next 3 shapes in the repeating patterns below:



## **Mathematics Activity 2**

**Learning Intention:** We are learning to broaden our understanding of Mass.

**Success Criteria:** We will be compare mass using a pan balance.

	True or Fals	se
Name:		Class:
Use the balances and te Each has the same		nents below are true or false.
	<u> </u>	
The banana is he	avier than the app	ple
The orange is hea	avier than the gra	ipes.
The mass of the	grapes is 9 units.	
The mass of bana	ana is less than 5	units.
The banana is lig	hter than the grap	pes.
The apple is heav	ier than the grap	es
The mass of the	apple is more that	n 4 units.
The mass of the	orange is less that	n 6 units.
The grapes are th	e heaviest.	

#### PD/H/PE

Learning Intention: We are learning to throw and catch a ball.

Success Criteria: We will be able to throw a small ball against the wall and catch it.

Task: Throw a ball twenty times against an outside wall. Practice throwing it as a chest pass and an under arm throw. Can you catch the ball with one hand?




#### **DEAR**

## **Drop Everything And Read!!**

**Learning Intention:** We are learning to read for extended periods of time.

**Success Criteria:** We will be able to maintain sustained reading for at least 10 minutes.



About my book

Title:

Author:

Time I read for:

## **Unit of Inquiry**

**Learning Intention:** We are learning about Australian places.

**Success Criteria:** We will be able to create a brochure to promote the Manilla Bird Park

#### Task:

On your brochure show the features of the park. Why would people visit the park? Use both images and your own words.

## **Manilla Central School**



Stage 1

## **THURSDAY**

## **Phonics**

**Learning Intention:** We are learning to read and write our phonemes in words.

**Success Criteria:** We will be able to use our phonemes to read, make and spell the following words.


**ACTIVITY 1**: Practise saying all known phonemes.

**ACTIVITY 2:** - Practise writing your phonemes on a whiteboard.

**ACTIVITY 3:** - Complete following activity.

Group 1	Group 2		
Mrs Alston	Mrs Holzigal		
LI zz ff s	ai ay a a-e		
Write your phonemes neatly:	Write your phonemes neatly:		

Task: Say the word. Colour the scoop if you hear the final



When a vowel says its name it is called a long vowel.



'ay' is a vowel digraph that says the long 'a' sound heard in lay. There are more than 15 'ay' words in this word search – how many can you find?

а	b	C	d	d	е	f	5	h	t
w	g	s	t	а	У	h	w	а	0
a	ī	j	k	У	С	1	a	У	d
у	m	0	k	а	У	1	У	m	a
r	е	1	a	У	i	t	r	а	у
е	\$	s	а	У	S	n	m	0	d
p	1	а	у	р	1.	р	a	У	е
f	r	а	у	q	а	r	У	\$	С
t	a	U	٧	w	У	w	а	У	a
x	У	у	h	0	1	i	d	a	у

## **Camera Word Activity Grid**

My words for this week are:

#### flood blood buy

Use your camera words from this week to complete the activities below.



write your words, three times each.

Write your words with **red** vowels and blue consonants.

Write your words on the computer and

them out.

Use magnetic letters or scrabble tiles to spell each of your words.







Write your words in a pyramid:







Find your words in magazines or newspapers then

**%**----cut them out and glue them on paper.

Draw a picture and



your words in the picture.

Write a sentence for each of your words.



Write your words in alphabetical order.







## **Camera Words**

**Learning Intention:** We are learning to read and write our camera words automatically.

**Success Criteria:** We will be able to read the words and write them from memory.

Use your camera words from this week to complete one of the activities in the grid .

## Handwriting

**Learning Intention:** We are learning to correctly form our letters in NSW foundation font.

**Success Criteria:** We will trace each initial letter and then continue the same formation, with spaces, until the end of the line.

			<u> </u>
			_
			<b>_</b>
			_
, a			
•			<u> </u>

## **Punctuation**

Learning Intention: We are learning to use capital letters.

**Success Criteria:** We will identify that proper nouns need a capital letter.

**Task:** Rewrite the proper noun using a capital letter.

saturday	
august	
october	
wednesday	
april	
thursday	
sunday	
christmas	
mrs alston	
mrs holzigal	
manilla	
australia	

## Reading

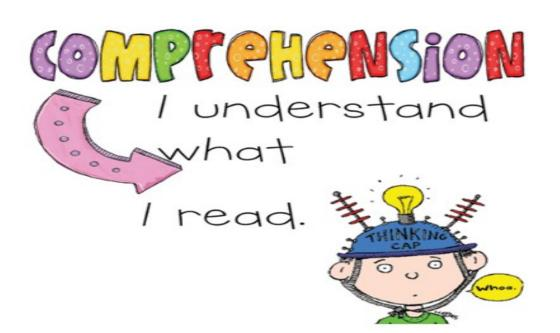
**Learning Intention:** We are learning to read and understand text.

**Success Criteria:** We will use a range of strategies to decode and understand text.

#### Task:

Read the text. Practise your fluency (how smooth you read). Remember: WE DON'T WANT TO SOUND LIKE A ROBOT.

Complete questions.



## Writing

wiiiiig						
	earning Intention: We are learning to write information eports.					
	uccess Criteria: We will write 2-3 sentences outlining what ctivities you can do there.					
	This weeks topic is a 'Rottnest Isalnd Write 2-3 sentences outlining what activities can be done there.					
_						
_						

### **Number Talk**

Learning Intention: We are learning to identify number combinations of a target number.

Success Criteria: We will be able to use our knowledge of numbers to write a number sentence that has the answer of the target



## **Numeral Practise**

**Learning Intention:** We are learning to correctly form our numerals in NSW foundation font.

**Success Criteria:** We will trace each initial numeral and then continue the same formation, with spaces, until the end of the line.

0		
<u> </u>		
2		
<del></del>		
4.		
<u>-6</u>		
<u> </u>		
8		
<u> </u>		



## **Mathematics Activity 1**

**Learning Intention:** We are learning to add three numbers

**Success Criteria:** We will roll one dice three times and find the total.

## **Mathematics Activity 2**

**Learning Intention:** We are learning to broaden our understanding of Mass

**Success Criteria:** We will be able to measure mass using informal units.

l eacher-of-Primary.co.uk Measuring Mass Using Non-Standard Units Worksheet 1a. What is the mass of the frog? 1b. What would the scale look like if you took 2 blocks away? Circle the correct scale. blocks 2a. What is the mass of the mouse? 2b. What would the scale look like if you added 2 pencils? Circle the correct scale. pencils 3a. What is the mass of the bird? 3b. What would the scale look like if you took 1 pencil away? Circle the correct scale. pencils 4a. What is the mass of the snail? 4b. What would the scale look like if you added 2 erasers? Circle the correct scale. erasers

#### PD/H/PE- Fitness

Learning Intention: We are learning to balance.

Success Criteria: We will be able to balance for an

extended time.

Task: Can you balance in these positions for more than one minute? Keep trying.



### PD/H/PE

**Learning Intention:** We are learning to identify safe choices

**Success Criteria:** We will be able to outline actions that keep us and others safe.

**Task:** Think about a fairytale character that didn't follow the rules eg Red Riding Hood.

What was the consequence of not following the rules? Can you think of a time you didn't follow a rule and something happened? Explain.

# **Unit of Inquiry**

**Learning Intention:** We are learning about Australian places.

**Success Criteria:** We will be able to create a brochure that promotes the Manilla bird park.

**Task:** On you brochure list the activities you can do at the park.


Finally, include a statement about why people SHOULD visit the park.

#### **DEAR**

# **Drop Everything And Read!!**

**Learning Intention:** We are learning to read for extended periods of time.

**Success Criteria:** We will be able to maintain sustained reading for at least 10 minutes.



About my book

Title:

Author:

Time I read for:

# **Manilla Central School**



Stage 1

**FRIDAY** 

## **Phonics**

**Learning Intention:** We are learning to read and write our phonemes in words.

**Success Criteria:** We will be able to use our phonemes to read, make and spell the following words.

**ACTIVITY 1:** Practise saying all known phonemes.

**ACTIVITY 2:** Practise writing your phonemes on a whiteboard.

Group 1	Group 2	
Mrs Alston	Mres Holzigal	
LI zz ff ss	Ai a-e ay a	
Write your phonemes neatly:	Write your phonemes neatly:	

# Camera Word Activity Grid

My words for this week are:

# busy build built

Use your camera words from this week to complete the activities below.



write your words, three times each.

Write your words with **red** vowels and blue consonants.

Write your words on the computer and

them out.

Use magnetic letters or scrabble tiles to spell each of your words.







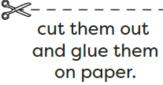
Write your words in a pyramid:







Find your words in magazines or newspapers then



Draw a picture and



your words in the picture.

Write a sentence for each of your words.



Write your words in alphabetical order.







#### **Camera Words**

**Learning Intention:** We are learning to read and write our camera words automatically.

**Success Criteria:** We will be able to read the words and write them from memory.

Use your camera words from this week to complete one of the activities in the grid .

# Handwriting

**Learning Intention:** We are learning to correctly form our letters in NSW foundation font.

**Success Criteria:** We will trace each initial letter and then continue the same formation, with spaces, until the end of the line.

<u>.</u>	
nië	
_ <i>.j</i>	

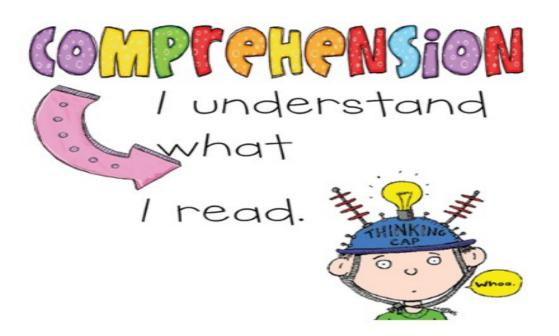
## Reading

**Learning Intention:** We are learning to read and understand text.

**Success Criteria:** We will use a range of strategies to decode and understand text.

#### Task:

Read the story and answer questions using a sentence.



# Writing

<b>9</b>
<b>Learning Intention:</b> We are learning to write information reports.
<b>Success Criteria:</b> We will write 2-3 sentences outlining why people should visit.
Write 2-3 sentences about why people should visit Rottness Island.

#### **Number Talk**

**Learning Intention:** We are learning to identify number combinations of a target number.

**Success Criteria:** We will be able to use our knowledge of numbers to write a number sentence that has the answer of the target



## **Numeral Practise**

**Learning Intention:** We are learning to correctly form our numerals in NSW foundation font.

**Success Criteria:** We will trace each initial numeral and then continue the same formation, with spaces, until the end of the line.


0		
2		
<del></del>		
- <del>  </del>		
5		
<u>-6</u>		
<u> </u>		
8		
4		



# **Mathematics Activity 1**

**Learning Intention:** We are learning to subtract on a umber line.

**Success Criteria:** We will use a number line to solve subtraction problems.



# **Mathematics Activity 2**

**Learning Intention:** We are learning to broaden our understanding of Mass.

**Success Criteria:** We will be able to compare mass using informal units.

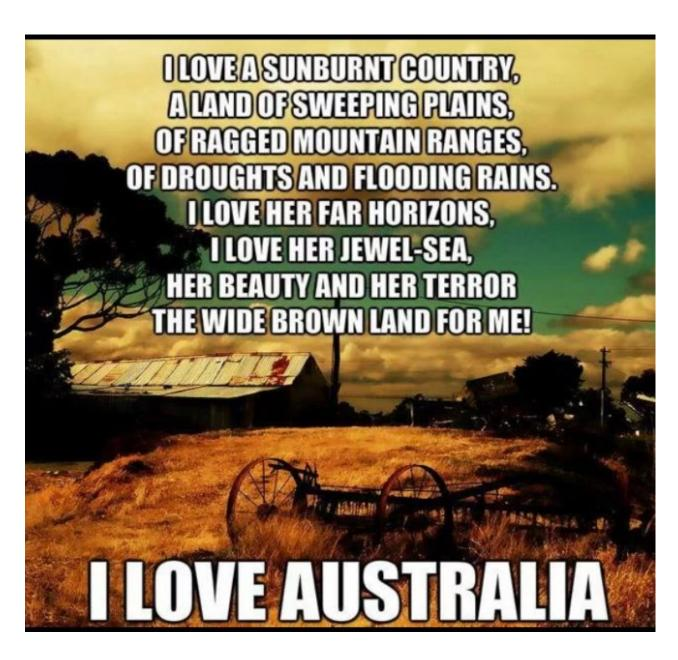
True or false						
Write true (T) or false (F)						
The baby is the heaviest						
The worm is the lightest						
The cake is lighter than the worm						
The worm is lighter than the alien						
The alien is as heavy as the worm						
The cake is heavier than the baby						
The cake is the lightest						
The baby is as heavy as the alien						

#### **Drama**

**Learning Intention:** We are learning to recite a poem.

**Success Criteria:** We will be able to recite a poem using expression,

Task:




#### **DEAR**

# **Drop Everything And Read!!**

**Learning Intention:** We are learning to read for extended periods of time.

**Success Criteria:** We will be able to maintain sustained reading for at least 10 minutes.



About my book

Title:

Author:

Time I read for:

# **Developmental Play**

**Learning Intention:** We are learning to be creative through play.

**Success Criteria:** We will be able to play happily to reward ourselves (and our parents) for all of our hard work this week.

